# The Annual Quality Assurance Report (AQAR) of the IQAC

Part – A

## I. Details of the Institution

1.1	Name of the Institution	N.B.K.R. Institute of Science & Technology
1.2	Address Line 1	Vidyanagar
	Address Line 2	Kota (Mandal)
	City/Town	SPSR Nellore (Dist)
	State	Andhra Pradesh
	Pin Code	524 413
]	Institution e-mail address	ist@nbkrist.org
	Contact Nos.	08624 – 228247
	Name of the Head of the Institution:	Dr. V. VIJAYA KUMAR REDDY
	Tel. No. with STD Code:	08624-228547
	Mobile:	+91 7382297655
	Name of the IQAC Co-ordinator:	Dr. Ch R. Vikram Kumar
	Mobile:	+91 9490321975
	IQAC e-mail address:	iqac@nbkrist.org
1.3	NAAC Track ID (For ex. MHCOG	N 18879) APCOGN13607
1.4	• NAAC Executive Committee No. & (For Example EC/32/A&A/143 date This EC no. is available in the right of your institution's Accreditation C	d 3-5-2004. EC(4 <sup>th</sup> SC) /32/2014 dtd. 10, December 2014

1.5 Website address:

www.nbkrist.org

Web-link of the AQAR:

www.nbkrist.org/IQAC/AYwise\_AQAR\_Reports.php www.nbkrist.org/IQAC/AYWiseReports/AQAR%202016-17.docx 1.6 Accreditation Details

Sl. No.	Cycle	Grade	CGPA	Year of	Validity
51. INO.	Cycle	Grade	COPA	Accreditation	Period
1	1 <sup>st</sup> Cycle	А	3.02	2008	2013
2	2 <sup>nd</sup> Cycle	А	3.08	2014	2019
3	3 <sup>rd</sup> Cycle	Nil	Nil	Nil	Nil
4	4 <sup>th</sup> Cycle	Nil	Nil	Nil	Nil
	1			· · · · · · · · · · · · · · · · · · ·	

1.7 Date of Establishment of IQAC : DD/MM/YYYY

**1.8 AQAR for the year** (for example 2010-11)

1.9 Details of the previous year's AQAR submitted to NAAC after the latest Assessment and Accreditation by NAAC (*for example AQAR 2010-11submitted to NAAC on 12-10-2011*)

20/03/2009

2016-17

- i. AQAR \_\_\_\_\_\_(DD/MM/YYYY)
- ii. AQAR\_\_\_\_02.07.2015\_\_\_\_\_(DD/MM/YYYY)
- iii. AQAR\_\_\_\_\_\_(DD/MM/YYYY)
- iv. AQAR\_\_\_\_\_\_(DD/MM/YYYY)

1.10 Institutional Status						
University		State	Central	Deemed	Pr	ivate <b>V</b>
Affiliated College		Yes <b>V</b>	No			
Constituent College		Yes	No V			
Autonomous college	of UGC	Yes V	No			
Regulatory Agency a	pproved Instit	tution	Yes <b>v</b>	No		
(eg. AICTE, BCI, MC	CI, PCI, NCI)					
Type of Institution	Co-education	n 🔽	Men	Women		
	Urban		Rural <b>V</b>	Tribal		
Financial Status	Grant-in-aid	d	UGC 2(f)	<b>√</b> UGC 12	2B <b>V</b>	
	Grant-in-aid	+ Self Finan	cing	Totally Self-	financing	V

1.11	Type o	f Faculty/Programme
	- ) r	

Arts Science Commerce Law PEI (Phys Edu)								
TEI (Edu) Engineering V Hea	lth Science		Management					
Others (Specify)								
1.12 Name of the Affiliating University (for the Co	lleges)	JNTU Anan	tapur, Ananthap	uramu				
1.13 Special status conferred by Central/ State Government UGC <del>/CSIR/DST/DBT/ICMR</del> etc Autonomy by State/ <del>Central Govt</del> . / University								
University with Potential for Excellence	NIL	U	GC-CPE	YES				
DST Star Scheme	Nil	U	GC-CE	Nil				
UGC-Special Assistance Programme	Nil		ST-FIST	Nil				
UGC-Innovative PG programmes	Nil	Ar	ny other ( <i>Specify</i> )	Nil				
UGC-COP Programmes	Nil							
2. IQAC Composition and Activitie	es 							
2.1 No. of Teachers	2							
2.2 No. of Administrative/Technical staff	6		]					
2.3 No. of students	2		]					
2.4 No. of Management representatives	1							
2.5 No. of Alumni	2							

2. 6 No. of any other stakeholder and	
Community representatives	Nil
2.7 No. of Employers/ Industrialists	1
2.8 No. of other External Experts	Nil
2.9 Total No. of members	14
2.10 No. of IQAC meetings held	4
2.11 No. of meetings with various stakeholders:	No. 24 Faculty 5
Non-Teaching Staff Students 14	Alumni 5 Others 0
2.12 Has IQAC received any funding from UGC de	uring the year? Yes No V
If yes, mention the amount	
2.13 Seminars and Conferences (only quality relate	ed): <b>02</b>
(i) No. of Seminars/Conferences/ Workshops	/Symposia organized by the IQAC
Total Nos International	National _ State Institution Level <b>V</b>
(ii) Themes Quality improvement on re	
2.14 Significant Activities and contributions made	by IQAC
Academic audit system strengthened.	
Campus placement improved.	
• Extensive placement training provided to s	students.
Appointed coordinator for all common sub	ojects.
Arranged e-learning classes by all faculties	
Minimum of two expert lectures are arran	ged by each department.
Increased awareness on research to all fac	ulties.

- Placement activities are strengthened.
- Student counselling system is strengthened.

- Upgraded the Computational facilities for the students and staff.
- Laboratories are upgraded by procuring new equipment in all departments.
- New laboratories established.
- Faculty qualifications are improved. Some were awarded Ph D. Some have registered for Ph D.
- Department wise more student association activities like technical quiz's, seminars, group discussions etc., are conducted.
- Equal importance is given cultural festivals, sports.

2.15 Plan of Action by IQAC/Outcome

The plan of action chalked out by the IQAC in the beginning of the year towards quality Enhancement and the outcome achieved by the end of the year

Plan of Action	Achievements
<ul> <li>Improvement in student –learning system.</li> <li>More training programmes arranged for placement</li> <li>Proposal to increase in intake and new programmes</li> </ul>	<ul> <li>Results improved, placements improved.</li> <li>The placements of the Institute improved</li> <li>B Tech. in information Technology is introduced and EEE, ECE and ME branches intake increased.</li> </ul>
<ul> <li>NBA accreditation</li> <li>Proposal to online student monitoring system.</li> </ul>	<ul> <li>All UG courses are accredited by NBA under Tier-1 for three years.</li> <li>All students biometric attendance system introduced</li> <li>More computers with high configuration are</li> </ul>
<ul> <li>Upgrade computational facilities.</li> <li>Strengthening the faculty and students research.</li> <li>Improve transportation facility to student.</li> <li>Revision of curriculum</li> </ul>	<ul> <li>More computers with high configuration are procured.</li> <li>More proposals submitted to funding agencies</li> <li>New buses are purchased.</li> <li>New curriculum is introduced from the academic year 2017-18</li> </ul>
2.15 Whether the AQAR was placed in statutory be Management ✓ Syndicate Provide the details of the action taken	ody Yes No   Any other body

Management approved AQAR and provided the support to meet the requirements.

# Criterion – I <u>I. Curricular Aspects</u>

1.1 Details about Academic Programmes

Level of the Programme	Number of existing Programmes	Number of programmes added during the year	Number of self-financing programmes	Number of value added / Career Oriented programmes
PhD	3	-	3	-
PG	4	-	4	-
UG	6	1	6	-
PG Diploma	-	-	-	-
Advanced Diploma	-	-	-	-
Diploma	-	-	-	-
Certificate	-	-	-	-
Others	-	-	-	-
Total	13	1	13	-
Interdisciplinary	-	-	-	-
Innovative	-	-	-	-

1.2 (i) Flexibility of the Curriculum: CBCS/Core/Elective option / Open options (ii) Pattern of programmes:

Pattern	Number of programmes
Semester	10
Trimester	-
Annual	-

1.3 Feedback from stakeholders (On all aspects)	Alumni	٧	Parents	٧	Employers	v	Students	۷	
Mode of feedback :	Online		Manual	v	Co-operating	g scho	ools (for PI	EI)	

1.4 Whether there is any revision/update of regulation or syllabi, if yes, mention their salient aspects.

YES.

- Semester pattern is introduce from Ist year onwards.
- Physics and Chemistry laboratory introduced.
- Computer Based Engineering Drawing is introduced.
- New courses like audit, open and mandatory courses are introduced.
- Weithage is given to assignments

1.5 Any new Department/Centre introduced during the year. If yes, give details.

- Andhrapradesh State Skill Development corporation saction Skill development centre to Department of mechanical engineering and organized training programmes
- JNTUA sanctioned Research centre to offer full time Ph D programmes in EEE, ECE and ME

# Criterion – II

### 2. Teaching, Learning and Evaluation

2.1 Total No. of permanent faculty

Total	Asst. Professors	Associate Professors	Professors	Others
151	113	13	20	05

2.2 No. of permanent faculty with Ph.D.

2.3 No. of Faculty PositionsRecruited (R) and Vacant(V) during the year

Asst.		Associate		Profes	sors	Others		Total	
Profes	essors Professors		Professors						
R	V	R	V	R	V	R	V	R	V
38	-	03	-	01	-	-	-	42	-
	R	Professors R V	Professors Professor R V R	Professors     Professors       R     V     R     V       20     02     02	Professors     Professors       R     V     R     V       20     02     01	Professors     Professors       R     V     R     V       20     02     01	Professors     Professors       R     V     R     V     R       20     02     01     01	Professors     Professors       R     V     R     V     R     V       20     02     01     01     01	Professors     Professors       R     V     R     V     R     V     R       20     02     01     01     02     02

2

1

5

2.4 No. of Guest and Visiting faculty and Temporary faculty

2.5 Faculty participation in conferences and symposia:

No. of Faculty	International level	National level	State level
Attended	25	10	5
Presented papers	25	10	5
Resource Persons	-	-	-

35

2.6 Innovative processes adopted by the institution in Teaching and Learning:

- APSSDC skill development programmes to students
- Workshops and training programmes on recent trends in emerging areas.
- QEEE programmes in association with IIT, Chennai.
- Extensive training programmes organized by **Teamlease Company** for all UG students to train them for placement.
- NPTEL courses.
- English spoken tutorials.
- Programming skills by IBM.
- Workshops and guest lectures from Industrial experts are organized on robotics, internet of things.
- e-learning classes are organized.

2.7 Total No. of actual teaching days during this academic year

- 2.8 Examination/ Evaluation Reforms initiated by the Institution (for example: Open Book Examination, Bar Coding, Double Valuation, Photocopy, Online Multiple Choice Questions)
- 2.9 No. of faculty members involved in curriculum restructuring/revision/syllabus development as member of Board of Study/Faculty/Curriculum Development workshop

_			
ſ	20	25	20

Yes

180

### 2.10 Average percentage of attendance of students

### 88%

### 2.11 Course/Programme wise

distribution of pass percentage :

Title of the Students		Division					
Programme	appeared	Distinction %	I %	II %	III %	Pass %	
B Tech	578	37.37	30.62	-	-	67.99	
M Tech	56	78.57	8.9	-	-	89.28	

2.12 How does IQAC Contribute/Monitor/Evaluate the Teaching & Learning processes :

- By collecting feedback from the students, parents, alumni and staff.
- By Sudden inspections.
- Using internal audit system.

### 2.13 Initiatives undertaken towards faculty development

Faculty / Staff Development Programmes	Number of faculty benefitted
Refresher courses	-
UGC – Faculty Improvement Programme	63
HRD programmes	-
Orientation programmes	22
Faculty exchange programme	-
Staff training conducted by the university	3
Staff training conducted by other institutions	16
Summer / Winter schools, Workshops, etc.	35
Others	-

### 2.14 Details of Administrative and Technical staff

Category	Number of Permanent Employees	Number of Vacant Positions	Number of permanent positions filled during the Year	Number of positions filled temporarily
Administrative Staff	64	-	-	03
Technical Staff	44	-	-	02

# Criterion – III

### 3. Research, Consultancy and Extension

3.1 Initiatives of the IQAC in Sensitizing/Promoting Research Climate in the institution

- Motivation programmes were organized by R& D cell.
- Faculty are trained in preparing research proposals to various funding organizations.
- Arranged frequent interactions with experts from various research Institutions
- Full time Research scholars are admitted to Research Centre of JNT University Anantapur
- 3.2 Details regarding major projects

	Completed	Ongoing	Sanctioned	Submitted
Number	-	1	-	-
Outlay in Rs. Lakhs	-	12.35	-	-

### 3.3 Details regarding minor projects: Nil

Details on research publications

	Completed	Ongoing	Sanctioned	Submitted
Number				
Outlay in Rs. Lakhs				

3.4

	International	National	Others
Peer Review Journals	16	-	-
Non-Peer Review Journals	08	-	-
e-Journals	06	-	-
Conference proceedings	19	3	_

3.5 Details on Impact factor of publications:

Range	1.3 to 4	Average	2	h-index	01	Nos. in SCOPUS	0
Runge		riverage	2	II IIIdex	01		01

3.6 Research funds sanctioned and received from various funding agencies, industry and other organisations

Nature of the Project	Duration Year	Name of the funding Agency	Total grant sanctioned	Received
Major projects	2015-2018	AICTE	12.35/-	Under progress
Minor Projects	-	-	-	-
Interdisciplinary Projects	-	-	-	-
Industry sponsored	-	-	-	-
Projects sponsored by the University/ College	-	-	-	-
Students research projects (other than compulsory by the University)	-	-	-	-
Any other(Specify)	-	-	_	-
Total	-	-	-	-

3.7 No. of books	s published	i) With ISBN N	No.	_ Cł	napters in Ed	ited Books	-
		ii) Without ISB	N No.	-			
3.8 No. of Unive	ersity Depart	ments receiving	g funds from	Ν	IL		
	τ	JGC-SAP	CAS		DST	-FIST	
	Γ	)PE	]		DBT	Scheme/funds	
3.9 For colleges	А	utonomy <b>v</b>	CPE	<b>v</b>	DBT	Star Scheme	
	Π	NSPIRE	CE		Any	Other (specify)	
3.10 Revenue ge 3.11 No. of con				2.5/- Ial	khs		
		-					
	Level Number	International	National 06	State	University	College	
S	Sponsoring agencies	Institute sponsored	Institute sponsored	-	-	-	
3.12 No. of facu	0			ource pe	ersons 10		
3.13 No. of colla	aborations	Inter	national _	Nat	tional _	Any other	-
3.14 No. of linka	ages created	during this year	-			_	
3.15 Total budge	et for researc	h for current ye	ar in lakhs :	One lak	h		
From funding	gagency	_ Fr	om Manager	ment of	University/C	ollege 1	
Total		1					

- 3.16 No. of patents received this year NIL
- 3.17 No. of research awards/ recognitions received by faculty and research fellows 0 of the institute in the year

Total	International	National	State	University	Dist	College
-	-	-	-	-	-	Ι

3.18 No. of faculty from the Institution who are Ph. D. Guides and students registered under them810	
3.19 No. of Ph.D. awarded by faculty from the Institution $3$	
3.20 No. of Research scholars receiving the Fellowships (Newly enrolled + existing ones) NIL	
JRF SRF Project Fellows Any other	
3.21 No. of students Participated in NSS events:	
University level 38 State level 0	)3
National level International level	
3.22 No. of students participated in NCC events: Nil	
University level State level	
National level International level	
3.23 No. of Awards won in NSS: Nil	
University level State level	
National level International level	
3.24 No. of Awards won in NCC: Nil	]
University level State level	
National level International level	
3.25 No. of Extension activities organized 15	]
University forum College forum	
NCC NSS Any other	

3.26 Major Activities during the year in the sphere of extension activities and Institutional Social Responsibility

- Blood donation camp on 28.08.2016 and on 20.02.2016
- Rally on International Aids day
- Clean and green progrtamme on 15.12.2016
- Awareness Programmes on Eye Donation by "Eye cross foundation of NBKRIST"
- Plantation on 08.01.2016

# Criterion – IV 4. Infrastructure and Learning Resources

4.1 Details of increase in infrastructure facilities:

Facilities	Existing	Newly	Source of	Total
		created	Fund	
Campus area	59781.3 Sq m	4551 sq.m	Institutional	64332.3
	(carpet area)		fund	Sq.m
Class rooms	48	12	Institutional	60
			fund	
Laboratories	29	3	Institutional	32
			fund	
Seminar Halls	2	2	-	4
No. of important equipments purchased	-	Fault	-	-
$(\geq 1-0 \text{ lakh})$ during the current year.		analyser		
		Matlab		
Value of the equipment purchased during the year (Rs. in Lakhs)	-	35,36,086	-	-
Others	-	-	-	-

4.2 Computerization of administration and library

- Online data management system which provides the student database with all details, and it also provides the day to day attendance of the students.
- The staff and students can access the data anywhere in the campus, The students and faculty can access and download NPTEL video lectures, subscribed e-journals and e-books from the library through internet/intranet and Wi-Fi.
- Administrative office and library are fully computerized.

4.3 Library services:

	Exis	sting Newly added Total		Newly added		otal
	Titles.	Volumes	Titles.	Volumes	Titles.	Volumes
Text Books	14061	42424	259	4555	14320	46979
Reference Books				625		13766
e-Books		11942		120		12062
Journals		124		11		133
e-Journals		4850		30		4880
Digital Database	NPTEL	7TB		7TB		14TB
CD & Video		1480		250		1730
Others (specify)						
Back Volumes	-	1650		200		1850
Project reports	-	540		150		640

4.4 Technology up gradation (overall)

	Total Computers	Computer Labs	Internet	Browsing Centres	Computer Centres	Office	Depart- ments	Others
Existing	812	13	28mbps	1	0	1	5	1
Added	40	0	155mbps	0	0	0	0	0
Total	852	13	175mbp1 75mbps	1	-	1	5	1

4.5 Computer, Internet access, training to teachers and students and any other programme for technology

Upgradation (Networking, e-Governance etc.)

- Computer training programmes conducted for non- teaching staff.
- IBM training programmes conducted for students on C and C++.
- Online QEEE programs conducted for students
- NPTEL classes
- 4.6 Amount spent on maintenance in lakhs :
  - i) ICT
    ii) Campus Infrastructure and facilities
    iii) Equipments
    iv) Others (including salaries)
    I005.4

    Total : 1159.89

# Criterion – V 5. Student Support and Progression

5.1 Contribution of IQAC in enhancing awareness about Student Support Services

• Training classes to the students about importance of competitive exams

5.2 Efforts made by the institution for tracking the progression

- Result evaluation, placement.
- Collecting the feedback from the students, parents, Alumni and staff.
- Interacting with students in the campus

5.3 (a) Total Nu	mber of students	UG	PG	Ph. D.	Others	]
		2399	51	03	-	]
(b) No. of st	udents outside the sta	te	Nil			
			L			
(c) No. of in	ternational students		Nil			
			L			
	No %		No	) %	]	
Men		men	61			

Last Year					This Year						
General	SC	ST	OBC	Physically Challenged	Total	General	SC	ST	OBC	Physically Challenged	Total
893	408	48	1017	-	2366	925	413	45	1057		2450

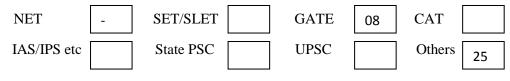
Demand ratio - Dropout % 1.2

5.4 Details of student support mechanism for coaching for competitive examinations (If any)

• Extra classes are conducted to the students for GATE, GRE and TOFEL.

No. of students beneficiaries

### 5.5 No. of students qualified in these examinations



5.6 Details of student counselling and career guidance

- For every 20 students a faculty counsellor is appointed.
- For every class a class in-charge is appointed.
- Regular interaction with backward student by class in-charge, counsellor, Heads and Director.

No. of students benefitted

12	0	


5.7 Details of campus placement

	Off Campus		
Number of Organizations Visited	Number of Students Participated	Number of Students Placed	Number of Students Placed
24	420	236	30

- 5.8 Details of gender sensitization programmes
  - No gender sensitization programmes are conducted

#### 5.9 Students Activities

5.9.1 No. of students participated in Sports, Games and other events 170



### 5.10 Scholarships and Financial Support

	Number of students	Amount
Financial support from institution	50	Rs. 12,00,000
Financial support from government	1671	Rs. 7,14,72,000
Financial support from other sources		
Alumni	-	-
Number of students who received International/ National recognitions	-	-

5.11 Student organised / initiatives

Fairs	: State/ University level	6	National level	6	International level	
Exhibi	tion: State/ University level	2	National level		International level	
5.12	12 No. of social initiatives undertaken by the students					

5.13 Major grievances of students (if any) redressed: Nil

# Criterion – VI

### 6. Governance, Leadership and Management

6.1 State the Vision and Mission of the institution

### VISION

Transform into a world class autonomous Technical Institution of choice of students satisfying all their educational needs and also contribute to the development of the region.

### MISSION

Impart total quality Technical education at undergraduate and post graduate levels by providing good governance and best teaching and learning practices, creating opportunities for research, consultancy and faculty development, maximizing student results and placements, constantly interacting with industries for mutual benefits, developing the soft skills of students and also striving for economic well-being of local community and the region.

6.2 Does the Institution has a management Information System

- > Yes. The college developed own knowledge management system.
- The college design and maintain college website <u>www.nbkrist,org</u>. The website provides the information regarding the courses offered, details of the faculty and staff, infrastructure and other facilities, examination details, library details, placement information, training programmes and workshops, hostel information, amenities, professional body activities, seminar/paper competition details and extra-curricular activities.
- The college maintains online attendance management system to provide the details of day to day attendance of all the students. It also provides the necessary information pertaining to academics like class work schedules, details of all the students etc.,
- ➤ The library continuously updates the information about the availability of books, journals and magazines through library management system. The faculty and student can access NPTEL, DELNET and other e-books from Institute library through intranet.

6.3 Quality improvement strategies adopted by the institution for each of the following:

### 6.3.1 Curriculum Development

- Interacted with alumni and industrial persons for improving the curriculum.
- Curriculum is restructured based on the curriculum of reputed Institutes like IIT's, NIT's and top Universities.
- Incorporation of Industry oriented subjects in the curriculum

- 6.3.2 Teaching and Learning
  - Improved Department Libraries with adequate facilities.
  - Conducted more e-learning classes.
  - Conducted outcome based training courses.
- 6.3.3 Examination and Evaluation
  - Objective paper is introduced in internal exams.
  - Importance is given to both internal exams.
  - Flying squad system is introduced during the examination.
- 6.3.4 Research and Development
  - R&D cell Activities are strengthened.
  - JNTUA Research centre is initiated
  - Proposals are submitted to for grants
- 6.3.5 Library, ICT and physical infrastructure / instrumentation
  - Books, and journals are procured on regular basis.
  - Library data base system is improved.
  - Good number of e-books and video lecturers are collected.
  - LCD projectors, computers and printers are procured.
  - Laboratory infrastructural facilities are improved.
  - New buildings are constructed.
- 6.3.6 Human Resource Management
  - Workshops and faculty development programmes are organized
  - Technical staff training programmes are organized
  - Student special camps (like surveying) are organized.
  - Students are sent for summer internship programmes.
- 6.3.7 Faculty and Staff recruitment
  - Faculty improved their qualification by getting Ph. D. degrees.
  - Ph D holders are taken in to the faculty of all the Departments.
  - Well qualified teaching faculty are recruited.
- 6.3.8 Industry Interaction / Collaboration
  - IIP cell activities are strengthened.
  - Department wise placement and IIP cell coordinators are appointed.
  - Industrial data base is prepared.

6.3.9 Admission of Students


- Transportations facility is available from in and around places.
- Campus hostel accommodation is available.

6.4 Welfare schemes for

Teaching/	EPF
Non teaching	Gratuity
	Insurance
Students	Insurance

6.5 Total corpus fund generated : Institute is not maintaining corpus fund.

6.6 Whether annual financial audit has been done



#### 6.7 Whether Academic and Administrative Audit (AAA) has been done?

Audit Type	External		Internal		
	Yes/No	Agency	Yes/No	Authority	
Academic	Yes	Quest International NAAC	Yes	Department committees	
Administrative	Yes	Quest International NAAC	Yes	Department committees	

6.8 Does the University/ Autonomous College declares results within 30 days?

For UG Programmes	Yes	v	No

For PG Programmes

V No

6.9 What efforts are made by the University/ Autonomous College for Examination Reforms?

Yes

- University appointed Academic Council members
- University appointed Result committee member

6.10 What efforts are made by the University to promote autonomy in the affiliated/constituent colleges?

6.11 Activities and support from the Alumni Association

- Meritorious awards by Alumni Association.
- Interaction, Training programme and guest lectures are arranged by Alumni assocation
- Placement assistance.
- 6.12 Activities and support from the Parent Teacher Association

Regular meetings with parents and collecting the feed back about the college and student support system.

6.13 Development programmes for support staff

Computer training programmes, English training classes are conducted.

6.14 Initiatives taken by the institution to make the campus eco-friendly

- More plantations, water harvesting
- Usage of vehicles by students in the campus is prohibited.
- Uses of renewable energy sources- Solar Panel etc.

# Criterion – VII

# 7. Innovations and Best Practices

- 7.1 Innovations introduced during this academic year which have created a positive impact on the
  - English language club and robotics club are initiated this year. •

7.2 Provide the Action Taken Report (ATR) based on the plan of action decided upon at the beginning

- JNTUA Research centre is approved. .
- Continous Placement training programme. .
- Faculty development programmes are arranged. ٠

- 7.3 Give two Best Practices of the institution (please see the format in the NAAC Self-study Manuals)
  - Online student data base management system
  - SMS alerts are introduced.

7.4 Contribution to environmental awareness / protection

- More plantations and water harvesting. .
- Usage of vehicles by students in the campus is prohibited. .
- Uses of renewable energy sources- Solar Panel etc. .

7.5 Whether environmental audit was conducted?

No V

7.6 Any other relevant information the institution wishes to add. (for example SWOT Analysis) Nil

\*\*\*

Yes

# 8. Plans of institution for next year

- Quality improvement in research publications.
- Preparing faculty to submit more proposals for funding
- Establishment of COE in each departments.

Dr. Ch R. Vikram Kumar Coordinator, IQAC

Dr. V.Vijaya Kumar Reddy Chairperson, IQAC